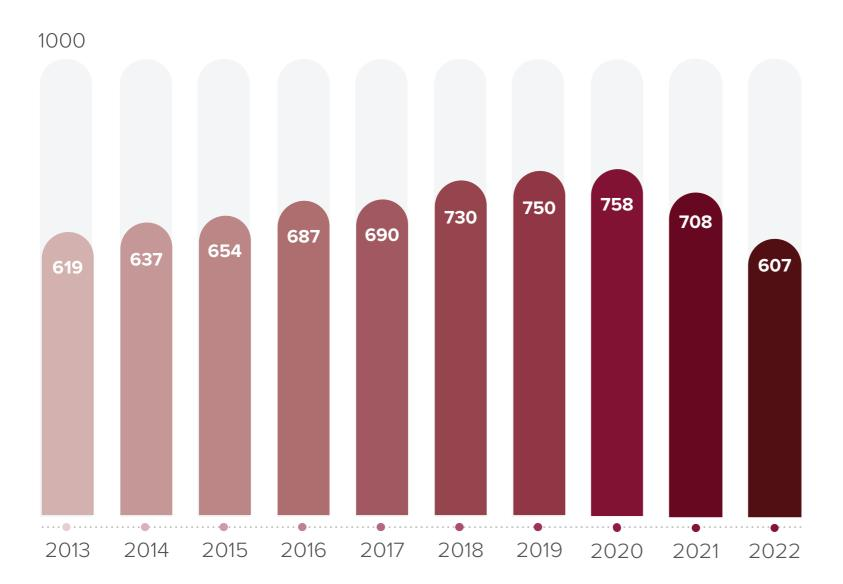
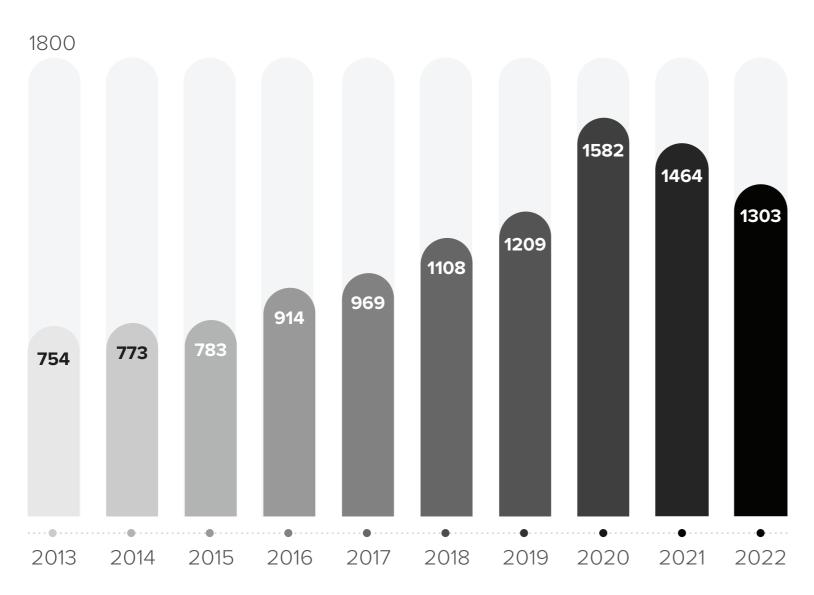
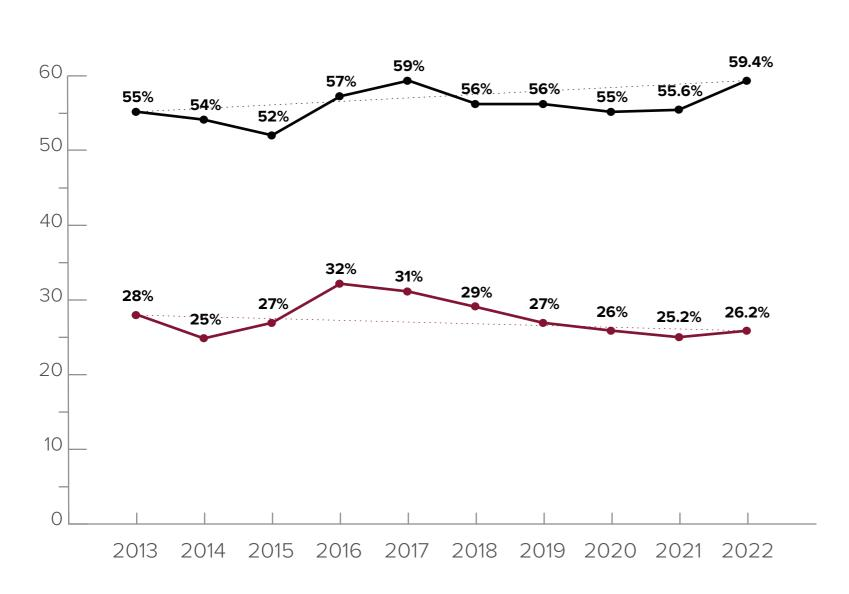
## 2022 RESEARCH FACTS AND FIGURES



Full-time professorial faculty members

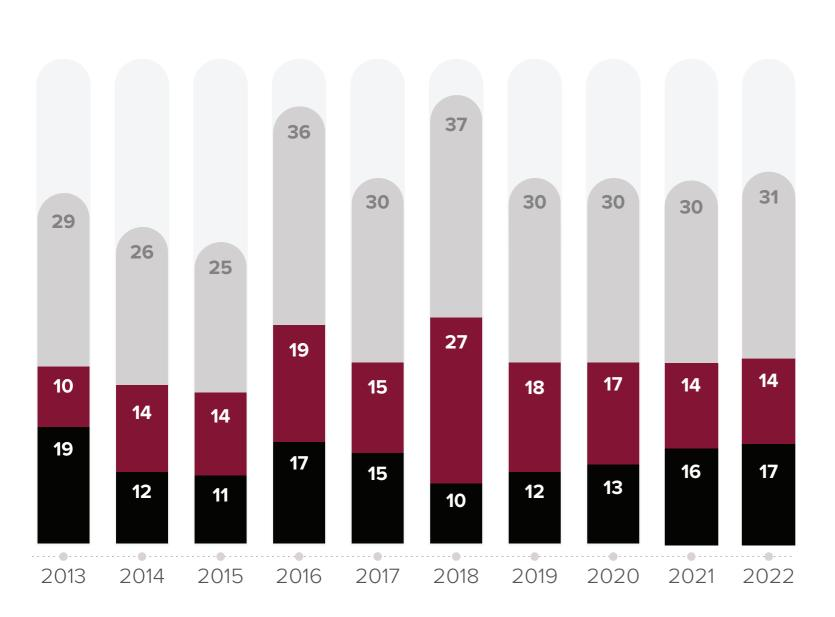


Original and review journal articles affiliated with AUB (per Scopus)



Percent of AUB original and review articles in top journals (per Scopus's CiteScore)





Authored books



Total

773

607

FULL-TIME PROFESSORIAL FACULTY MEMBERS

**INSTRUCTIONAL FACULTY** 

**PUBLISHED** 

1,303

**JOURNAL ARTICLES** IN 2022

**PUBLISHED** 

32.6%

OF LEBANON'S RESEARCH OUTPUT IN 2022

**PUBLISHED** 

**59.4**%

OF ORIGINAL AND REVIEWARTICLES IN TOP QUARTILE JOURNALS

VERSUS

**AN AVERAGE OF** 

46.0%

FOR ARAB COUNTRIES

AND

54.4%

WORLDWIDE

ORIGINAL AND REVIEW JOURNAL ARTICLES (2019–22) WERE CITED ON AVERAGE

12 TIMES

EACH BY END OF 2022

VERSUS

AN AVERAGE OF

7.4

FOR ARAB COUNTRIES

AND

6.9

WORLDWIDE

ORIGINAL AND REVIEW
JOURNAL ARTICLES
(2019-22) HAVE AN
AVERAGE FIELD-WEIGHTED
CITATION IMPACT\* OF

1.63

**BY END** OF 2022

VERSUS

AN AVERAGE OF

1.22

FOR ARAB COUNTRIES

AND

1

WORLDWIDE

\* Indicates how the number of citations received by a researcher's publication compares with the average number of citations received by all other similar publications indexed in the Scopus database. For more details refer to Snowball Metrics Recipe Book